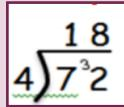
# **Division**



0	3	7
5)1	,8;	35

	0	8	1	2.	.	2	5
8	)6	4	9	'7	·'Oʻ	O	40
/							

£/	ш
36 ) 972	ı
- 720	ı
252	ı
- 252	ı
0	

27

# Yr3

Introduce short division of two-digit numbers by a single-digit number.

# Yr4 & Yr5

Children begin to divide three-digit numbers by a single-digit number. Until children become confident, the numbers chosen should not result in a final remainder.

# Yr6

Continue to use short methods and begin to express remainders as decimals (see above). Introduce long division by chunking for division by two-digit numbers.

# **Number Facts**

We believe that there are some simple facts related to addition, subtraction, multiplication and division that children should learn and remember. Being able to remember these facts quickly and accurately—without having to calculate them—is an essential element of becoming a capable and confident user of maths.

0663r5 8)5<sup>5</sup>3<sup>5</sup>0<sup>2</sup>9

Children should remember addition facts for all of the numbers up to 10, for example 4+3=7. Remembering this fact allows children to quickly calculate 40+30=70 or 24+13=37 or 167-14=153

Knowledge of multiplication and division facts is a fundamental requirement to allow children to successfully learn to multiply and divide—as well as use fractions and percentages.



Children should start by reciting individual times tables along with an adult until they can remember them reliably. After that they can try writing them out and then, once they can do this fairly reliably, they can try to remember individual facts. At this stage, use of Times Tables Rockstars will really help

children improve their ability to quickly and accurately recall the multiplication and division facts that they need to solve problems in school and in real life situations.

# **MyMaths and Doodlemaths**

We use MyMaths and Doodlemaths to support your child's learning throughout the maths curriculum. (Times Tables Rockstars is focused on knowledge of multiplication and division facts.)

Both MyMaths and Doodlemaths feature interactive lessons and practice activities—which often take the form of games.



- MyMaths allows your child's teacher to set homework to provide further practice of topics covered in class.
- Doodlemaths provides a progression of activities and lessons which the child works through independently. Your child's performance is analysed by Doodlemaths and the activities they are then assigned are selected to provide practice in the most useful areas for them.

If you have any questions about your child's learning in maths or how you can support them at home, please don't hesitate to get in touch.

What do the children learn in maths in Year 5? Is there anything I can do to help at home?

# Maths in Year 5



# **Key Objectives for Year Five**

- Read, write and compare numbers to at least 1,000,000 and determine the value of each digit
- Count forwards or backwards in steps of powers of ten for any given number up to 1,000,000
- Interpret negative numbers in context, count forwards and backwards with positive and negative whole numbers
- Multiply and divide whole numbers and those involving decimals by 10, 100 and 1000
- Read, write, order and compare numbers with up to three decimal places
- Solve addition and subtraction problems involving numbers up to three decimal places and whole numbers with more than 4-digits, including using formal written

- methods
- Use all four operations to solve problems and multi-step problems including those involving measure (including use of their knowledge of factors, multiples, squares and cubes)
- Multiply numbers up to 4-digits by 1– and 2-digit numbers using a formal written method.
- Divide numbers up to 4-digits by a 1-digit number using a formal written method of short division and interpret remainders appropriately
- Identify, name and write equivalent fractions
- Recognise mixed numbers and improper fractions and convert from one form to the other
- Recognise the % and understand that per cent relate to number of parts per hundred

New concepts, knowledge and skills are introduced progressively as children move up through the year groups. This learning provides a foundation for the more challenging areas encountered later in school.

## **Number and Place Value**

Counting, reading, writing, comparing, ordering and rounding numbers, estimation, Roman numerals and negative numbers

# **Calculations**

- Adding and subtracting mentally, adding and subtracting using written methods, estimation, use of inverse operations and checking
- Multiples, factors, prime numbers, squares and cubes
- Knowledge of multiplication and division facts
- Multiply and divide mentally, multiply and divide using written methods
- Solve problems involving all four operations (+, -, x & ÷)
- Use knowledge of the order of operations (BODMAS)

# Algebra

- Missing number problems expressed in algebra
- Simple formulae expressed in words
- Generate and describe linear number sequences
- Number sentences involving two unknowns
- List all possibilities / combinations

# Geometry

- Recognise, name and classify common shapes according to their properties
- Draw and make shapes and relate 2-D to 3-D shapes (incl. nets)
- Angles—measurement and properties
- Describe position and movement
- Coordinates

# **Fractions, Decimals and Percentages**

- Recognise, find, write, name and count fractions
- **Equivalent fractions**
- Comparing and ordering fractions
- Add, subtract, multiply and divide fractions
- Understand how fractions, decimals and percentages can be equivalent
- Rounding, compare and order decimals
- Multiply and divide decimals
- Solve problems with fractions, decimals and percentages

# Ratio and Proportion (Yr6 only)

- Relative sizes, similarity
- Use of percentages for comparison
- Scale factors
- Unequal sharing and grouping

### Measurement

- Compare, describe and order measures
- Estimate, measure and read scales
- Money
- Telling time, ordering time, duration of events and units of time
- Convert between units (metric and imperial)
- Calculate perimeter, area and volume
- Solve problems involving measures

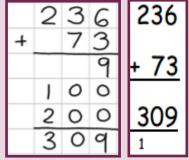
### **Statistics**

- Interpret and represent data
- Solve problems involving data
- Calculate mean

# **Calculations**



# **Addition**



# Yr3

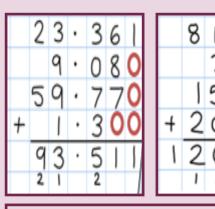
Move from expanded column method to (traditional) compact column method

# 35

£	2	3		59
+	£	7		55
€	3	-	•	14

# Yr4 & Yr5

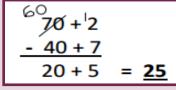
Continue use of compact column method—using increasingly complex numbers (up to 4 digits) and decimals.

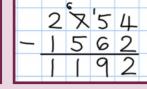


# Yr6

Continue use of compact column method to add several numbers of increasing complexity.

# **Subtraction**





	10		8			
1	7 X	6	Я		0	
-	3	7	2	•	5	
(	67	9	6	٠	5	
						_

	<i>y</i>	jø	ا5′	3.K	4	9	kg
-		3	6	0	8	0	kg
		6	9	3	3	9	kg

# Yr3

Partitioned column method—starting with examples where no exchanging is needed

# Yr4 & Yr5

Move to (traditional) compact column method for four-digit numbers and numbers with decimals values.

# Yr6

Continue use of compact column method to subtract numbers of increasing complexity.

# Multiplication

l	Eg.	23 x 8 =	184
ı	X	20	3
ı	8	160	24
ı			

23 X 6 - 104			3	6	5	2
20 3		×				(
160 24		2	9	2	I	6
+ 24 = 184			5	4	I	

	F	J	2	3	4	
	,	,		1	6	
		7	4	0	4	(1234 x 6)
-	1	2	3	4	.0	(1234 x 10)
	1	9.	7	4	4	

	3	١	9
×	8		
2	5	5	2
		7	

### Yr3

160

Introduce grid method for two-digit times one -digit numbers

# Yr4 & Yr5

When confident, children move towards (traditional) short multiplication for multiplication by a single-digit number and long multiplication for multiplication by two-digit numbers.

# Yr6

Continue use of short and long methods and introduce multiplication of decimals by a single-digit number.